

# Motorcyclist Injury Risk Curves

Dr Nils Lübbe Director of Research



Accident Analysis and Prevention 123 (2019) 374-386



Contents lists available at ScienceDirect

#### Accident Analysis and Prevention

journal homepage: www.elsevier.com/locate/aap

# Motorcyclist injury risk as a function of real-life crash speed and other contributing factors

Chengkai Ding<sup>a,\*</sup>, Matteo Rizzi<sup>b</sup>, Johan Strandroth<sup>c</sup>, Ulrich Sander<sup>d</sup>, Nils Lubbe<sup>e</sup>

<sup>a</sup> Autoliv Vehicle Safety System Technical Center, Shanghai, China

- <sup>b</sup> Swedish Transport Administration, Borlänge, Sweden
- <sup>c</sup> VicRoads, Victoria State Government, Melbourne, Australia
- <sup>d</sup> Veoneer Sweden, Vårgårda, Sweden
- <sup>e</sup> Autoliv Research, Vårgårda, Sweden



ACCIDENT ANALYSIS

REVENTIO



## **GIDAS (German In-Depth Accident Study)**

- Dresden and Hannover and their surroundings
- Rural and urban traffic to represent a mini Germany
- Work shifts night and day
- On-site investigation when injuries are suspected
- Teams with both technical and medical personnel
- At least one personal injury is required for inclusion in the database



#### **Data selection**

- L3e motorcycle cases in GIDAS 1999-2017 (n=3,209)
- Exclude crash event for worst injury not recorded (n=2,389)
- Exclude motorcycles struck from behind (n=2,285)
- Exclude VRUs, buses and trucks as crash opponents (n=2,090)
- Exclude motorcyclists who were run over (n=2,075)
- Exclude uninjured motorcyclists (n=2,049)
- Exclude motorcyclists without helmets (n=2,009)



#### **Candidate variables**

Categories	Description	Abbreviation
Motorcycle	Weight	MC.W
	Length	MC.L
	Seat Height	MC.SH
	Handlebar to Seat distance	MC.HS
Driver	Weight	Driver.W
	Height	Driver.H
	Age	Driver.age
	Protection clothes (1=yes, 0=no)	Driver.P
Crash opponent	Type of opponent (car, narrow object, wide object, crash barrier, ground)	OP.type
Crash mechanism*	Crash speed	VK
	Relative speed	Vr
	Relative speed in longitudinal or latitudinal direction according to motorcycle coordinate	Vr_x, Vr_y
	Delta-v caused worst injury	DV
	Delta-v in longitudinal or latitudinal direction according to motorcycle coordinate	DV_x, DV_y
	Driver impact on opponent with directional change (1=yes, 0=no)	Driver.impact
	Impact location on motorcycle (1=front, 0=side)	ImpactSide
Pre-crash status	Pre-crash status of motorcycle (1=unstable, 0=stable)	PreCrashStatus



5

8/28/2019

#### Logisitic regression

$$P(\mathbf{x}) = \frac{e^t}{e^t + 1} = \frac{1}{1 + e^{-t}}$$
  
where t =  $\beta_0 + \beta_1 x_1 + \dots + \beta_n x_n$ 



6 8/28/2019 Motorcyclist Injury Risk Curves

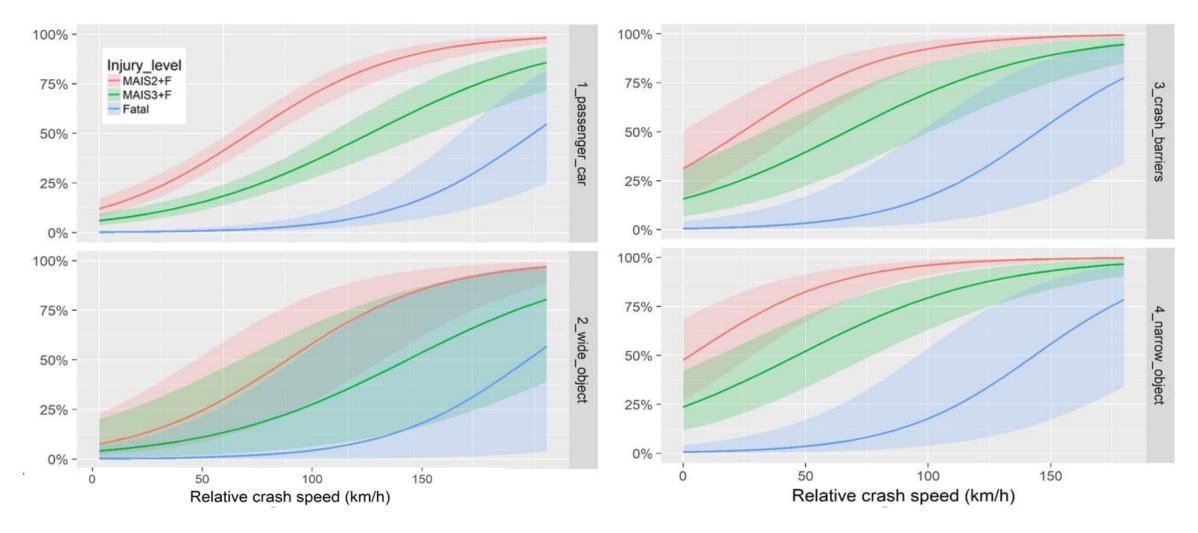
Copyright Autoliv Inc., All Rights Reserved

#### **Results**

RESUIIS	MAIS2+F	MAIS3+F	Fatal	
Estimated coefficients (Standard error)				
(Intercept)	-2.256 (0.188)***	-3.952 (0.279)***	-7.175 (0.778)***	
Relative speed	0.033 (0.003)***	0.025 (0.003)***	0.035 (0.005)***	
Impact on front (1) or side (0)	0.158 (0.151)	0.677 (0.22)**	0.28 (0.522)	
<b>Opponent: Passenger car</b>	0	0	0	
<b>Opponent: Narrow object</b>	1.801 (0.359)***	1.575 (0.341)***	1.05 (0.766)	
<b>Opponent: Wide object</b>	-0.608 (0.572)	-0.386 (0.814)	-0.019 (1.655)	
<b>Opponent: Crash barriers</b>	1.094 (0.311)***	1.013 (0.359)**	0.857 (0.738)	
Unstable (1) or stable (0) status	-0.032 (0.243)	0.495 (0.29).	1.827 (0.641)**	
Impact on driver (1) or not (0)	0.047 (0.154)	0.529 (0.208)*	0.71 (0.542)	
Evaluation criteria				
Resid.Dev	1166.57	717.02	149.94	
AIC	880.7	445.6	137.1	
Pseudo R2	0.1745	0.2322	0.3765	
cvAUC (median)	0.7263	0.7607	0.9109	
			Atal	



#### Motorcyclist injury risk as a function of real-life crash speed

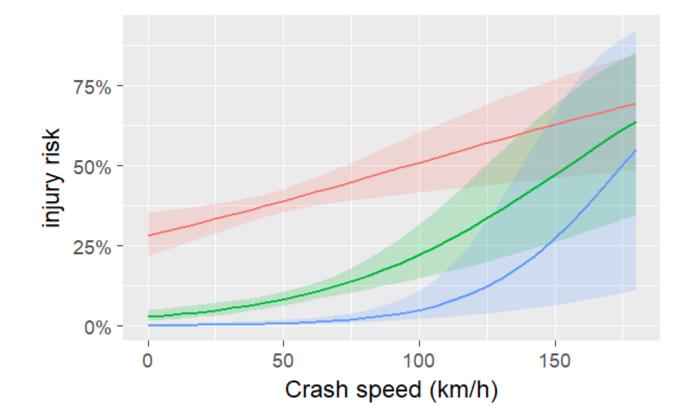




8

8/28/2019

## Motorcyclist injury risk for ground impact







Public

**Autoliv** 

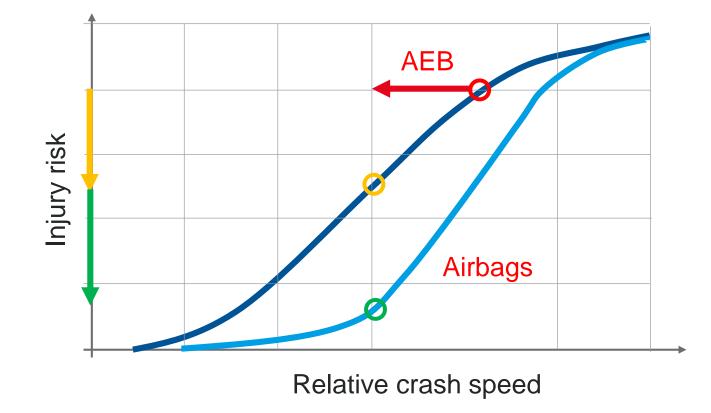
#### **Implications? Appropriate speed limits**





10 8/28/2019

#### Implications? Quantifying benefits of pre-crash and in-crash protection





Autoliv

Each year, Autoliv's products save over 30,000 lives

autoliv.com

0.01



111UU

1 27